

Anti-PLK3 antibody (487-646) (STJ111375)

STJ111375

GENERAL INFORMATION

Product Type Primary antibodies

Short Description Rabbit polyclonal antibody anti-PLK3 (487-646) is suitable for use in Western Blot.

Applications WB
Host/Source Rabbit

Reactivity Human, Mouse, Rat

PRODUCT PROPERTIES

Clonality Polyclonal

Clone ID Concentration

Conjugation Unconjugated Purification Affinity purification Dilution Range WB 1:500-1:2000

Formulation PBS containing 0.02% Sodium Azide, 50% Glycerol, pH7.3.

Isotype IgG

Storage Instruction Store in a freezer at-20°C and avoid freeze-thaw cycles.

TARGET INFORMATION


Gene ID 1263 Gene Symbol PLK3


Uniprot ID PLK3_HUMAN


Immunogen Recombinant fusion protein containing a sequence corresponding to amino acids 487-646 of human PLK3 (NP_004064.2).

Immunogen Region 487-646

Specificity Immunogen Sequence







Western blot analysis of extracts of mouse large ntestine, using PLK3 antibody (STJ111375) at 1:100 dilution. Secondary antibody: HRP Goat Anti-rabbit IgG H+L) at 1:10000 dilution. Lysates/proteins: 25ug per ane. Blocking buffer: 3% nonfat dry milk in TBST.